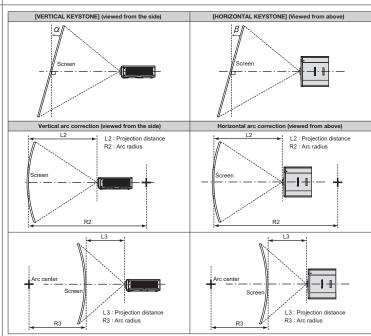
1-Chip DLP™ Projectors

Specifications

		• • •
N/I	วเท	unit

Power supply			AC 100-240 V, 50 Hz/60 Hz (Taiwan: AC 110 V, 60 Hz)					
Power consumption*1			465 W (5.0 A-2.0 A)					
	OPERATING MODE	[NORMAL]	370 W					
		[ECO]	295 W 295 W					
		[QUIET]						
	STANDBY MODE	[NORMAL]	<dc out=""> terminal not in use: 10 W</dc>					
			[IN STANDBY MODE] set to [OFF], [QUICK STARTUP] set to [OFF], and <dc out=""> terminal in use: 25 W</dc>					
			[IN STANDBY MODE] set to [ON], [QUICK STARTUP] set to [OFF], and <dc out=""> terminal in use: 35 W</dc>					
			[IN STANDBY MODE] set to [ON], [QUICK STARTUP] set to [ON], and <dc out=""> terminal in use: 65 W</dc>					
		[ECO]	Approx. 0.5 W					
BTU value			Max. 1,587 BTU					
DLP™ chip	Panel size		17.0 mm [0.67 in] diagonal (16:10 aspect ratio)					
	Projection system		DLP™ chip x 1, DLP™ projection system					
	Pixels		2,304,000 (1920 x 1200 pixels)					
Light source			Laser diodes					
Light output			5,000 lm (ANSI)*2/5,200 lm (Center)*3					
			When [PICTURE MODE] is set to [DYNAMIC], [DAYLIGHT VIEW] is set to [OFF], [DYNAMIC CONTRAST]					
			is set to [OFF], [LIGHT OUTPUT] is set to [100%] and [AUTO POWER SAVE] is set to [OFF]					
Time until light output	declines to 50%*4		20,000 hours					
Resolution			1920 x 1200 pixels					
Contrast ratio*2			20,000:1 (All White/All Black)					
			[PICTURE MODE] is set to [DYNAMIC], [OPERATING MODE] is set to [NORMAL], Dynamic Contrast					
Screen size (diagonal)			1.02-7.62 m [40-300 in], 16:10 aspect ratio					
Center to corner zone r	atio*2		Fixed: 0.8:1 Electric focus: F=1.75 mm, f=11.9 mm					
Lens			Fixed zoom/Auto Focus lenses (Short throw) (0.8:1)					
Lens shift	Vertical		. 4.40/ (navorad)					
(From the origin point of	(from center of screen) Horizontal		±4.4% (powered)					
the lens mounter)			2 10/ (squared)					
	(from center of scre	en)	±2.1% (powered)					

Geometry Correction Range



Only [KEYSTONE] used			[KEY	STONE] and [CU	Only [CURVED] used			
	Vertical keystone correction angle a (°)	Horizontal keystone correction angle β (°)	Vertical keystone correction angle α (°)	Horizontal keystone correction angle β (°)	Min. value of R2/L2	Min. value of R3/L3	Min. value of R2/L2	Min. value of R3/L3
	±25	±20	±8	±8	1.7	4.3	1.0	2.6

- When [SCREEN ADJUSTMENT] is used, the focus of the entire screen may be lost as correction increases.
- Make the curved screen a circular arc shape with one part of a perfect circle removed.

 Ceiling/floor, front/rear

Installation

1-Chip DLP™ Projectors

Compatible Signal	Video input		Horizontal: 15.73	3 kHz, Vertical: 59.94 Hz				
· · · · ⊢	Y/C input			3 kHz, Vertical: 50 Hz				
<u> </u>	RGB input			x 400 to 1920 x 1200				
	пав прас			ncy: 162 MHz or less				
				Intelligent Auto Scanning) system				
	YC _B C _R /YP _B P _R input		`	/576i to 1920 x 1080				
	robon, rr bi n input			ncy: 148.5 MHz or less				
				d VD terminals do not support 3 value SYNC.				
	HDMI input			gnal resolution: 480i*5/576i*5 to 4096 x 2160				
				Il resolution: 640 x 400 to 1920 x 1200 (non-interlace)				
			Dot clock freque	ncy: 25 MHz to 594 MHz				
	DIGITAL LINK input		Moving image si	gnal resolution: 480i*5/576i*5 to 4096 x 2160				
			Still image signa	I resolution: 640 x 400 to 1920 x 1200 (non-interlace)				
			Dot clock freque	ncy: 25 MHz to 297 MHz				
Terminals	COMPUTER 1 IN		D-sub HD 15-pin (female) x 1				
		RGB signal	0.7 V [p-p] 75 Ω (S	SYNC ON GREEN: 1.0 V [p-p] 75 Ω)				
			SYNC/HD	TTL high impedance, automatic positive/negative polarity compatible				
			VD	TTL high impedance, automatic positive/negative polarity compatible				
		YP _B P _R signal	Y: 1.0 V [p-p] inclu	ding synchronization signal, P_BP_R : 0.7 V [p-p] 75 Ω				
		Y/C signal	Y: 1.0 V [p-p], C: 0.	286 V [p-p] 75 Ω				
	COMPUTER 2 IN/1 0	UT	D-sub HD 15-pin (female) x 1				
		RGB signal	0.7 V [p-p] 75 Ω (S	SYNC ON GREEN: 1.0 V [p-p] 75 Ω)				
			SYNC/HD	TTL high impedance, automatic positive/negative polarity compatible				
			VD	TTL high impedance, automatic positive/negative polarity compatible				
		YP _B P _R signal	Y: 1.0 V [p-p] including synchronization signal, P_BP_R : 0.7 V [p-p] 75 Ω					
	HDMI 1 IN/HDMI 2 IN	N	HDMI 19-pin x 2	Compatible with HDCP 2.3, Deep Color, 4K/60p signal input*6, CEC supported				
		Audio signal	Linear PCM (sampling frequency: 48 kHz/44.1 kHz/32 kHz)					
	VIDEO IN		pin jack x 1 $1.0 \text{ V [p-p] } 75 \Omega$					
	AUDIO IN 1		pin jack x 2 (L-R) 0.5 V [rms], input impedance 22 k Ω or more M3 stereo mini jack x 2 0.5 V [rms], input impedance 22 k Ω or more					
	AUDIO IN 2/AUDIO IN	13						
	VARIABLE AUDIO OU	Т	M3 stereo mini jac	k x 1 (monitor output, stereo compatible)				
				0 V [rms] to 1.80 V [rms] (variable), output impedance 2.2 $k\Omega$ or less				
	SERIAL IN		D-Sub 9 p x 1	RS-232C compliant, for computer control				
	DIGITAL LINK/LAN		RJ-45 x 1	for network and DIGITAL LINK connections (HDBaseTTM compliant), PJLink (class 2) compatible, 100Base-TX, Art-Net compatible,				
				HDCP 2.3 compatible, Deep Color compatible, 4K/60p signal input*6				
	LAN		RJ-45 x 1	for network connection, PJLink (class 2) compatible, 10Base-T/100Base-TX Art-Net compatible				
	DC OUT		USB connector (typ	pe A) x 1 for power supply only (DC 5 V, maximum 2 A)				
Power cord length			3.0 m [118-1/8 in]	, 2.0 m [78-3/4 in] (for Taiwan)				
Cabinet materials			Molded plastic					
Dimension (W x H x D)			498 x 168*7 x 481	mm [19-5/8 x 6-5/8* ⁷ x 18-15/16 in]				
Weight*8			Approx. 16.4 kg (3	6.2 lbs)				
Operating noise*2			32 dB [NORMAL] /	27 dB [QUIET]				
Operating	Operating temperati	ure	0-45 °C (32-113 °	F)*9				
· • –	Operating humidity		10-80% (no conde	ensation)				
Laser Classification	Laser Class		Class 1 (IEC/EN 60825-1:2014)					
H	Risk Group		Risk Group 2 (IEC 6	,				
Remote control unit	· ·			·				
Power supply			3V DC (AAA/R03/L	R03 hattery x 2)				
Operation range			`	ft 5 in] (when operated directly in front of signal receiver)				
Dimensions (W x H x D)				[1-7/8 x 5-23/32 x 1-1/16 in]				
				•				
Weight			Approx. 102 g (3.6	0 ozs.) including batteries				

PT-FRZ55 1-Chip DLP™ Projectors

Other Applications

Multi Monitoring Control Software (for Windows) Logo Transfer Software (for Windows)

Supplied accessories

Wireless remote control unit (x 1)

Power cord with secure lock (x 1) (x 2 for Europe/ASIA models) Batteries for remote control (AAA/R03 or AAA/LR03 battery x 2)

Optional accessories

Ceiling Mount Bracket ET-PKD120H (for high ceiling)

ET-PKD120S (for low ceiling)

Projector Mount Bracket ET-PKD130B **DIGITAL LINK Switcher** ET-YFB200G Digital Interface Box ET-YFB100G Early Warning Software ET-SWA100 Series

*The suffix of the Model No. differs according to the license type.

D-sub/S-VIDEO Conversion Cable

^{*1} Operating Temperature 25 °C(77 °F), Altitude 700 m (2297 ft), IEC62087:2008 Broadcast contents, Picture Mode: Standard, Dynamic Contrast [2].
*2 Measurement, measuring conditions, and method of notation all comply with ISO/IEC 21118: 2020 international standards. Value is average of all products when shipped.

Average light-output value of all shipped products measured at center of screen in NORMAL Mode.
 Average light-output value of all shipped products measured at center of screen in NORMAL Mode, Dynamic Contrast [2], under conditions with 30°C (86°F), 700m (2,297ft) above sea level, and 0.15 mg/m³ of particulate matter. Estimated time until light output declines to 50% varies depending on environment.

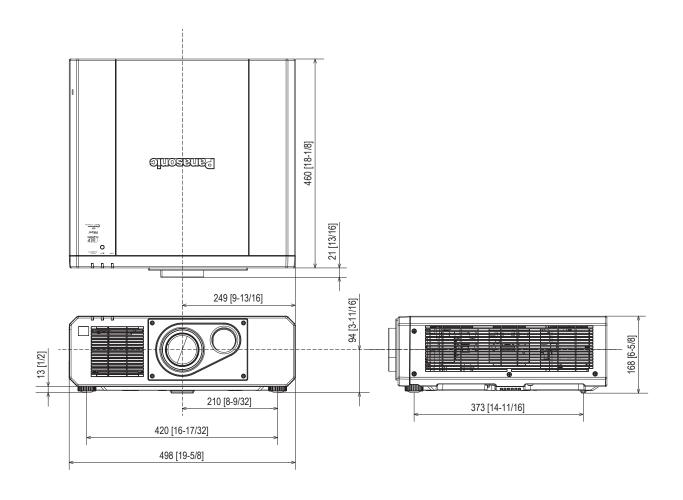
^{*5} Only dot clock frequency 27MHz (Pixel Repetition signal) is supported.
*6 4K/60p input signal is converted to projector's resolution (1920 x 1200).
*7 With legs at shortest position.

 ⁷⁷ With legs at sincress position.
 *8 Average value. May differ depending on the actual unit.
 *9 The operating environment temperature should be between 0°C (32°F) and 40°C (104°F) if the projector is used at an altitude between 1400m (4593ft) and 4200m (13780ft) above sea level.
 When the [PROJECTOR SETUP] menu → [ECO MANAGEMENT] → [OPERATING MODE] is set to [ECO] or [QUIET], the projector cannot be used at an altitude of 2700m (8858ft) or higher above sea level.
 When using the projector at an altitude lower than 2700m (8858ft) above sea level, and the operating environment temperature becomes 30°C (86°F) or higher, the light output may be reduced to protect the projector.
 When using the projector at an altitude between 2700m (8858ft) and 4200m (13780ft), and the operating environment temperature becomes 25°C (77°F) or higher, the light output may be reduced to protect the projector.

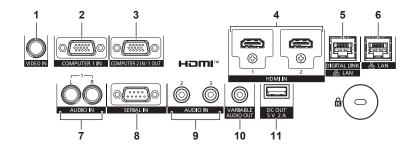
1-Chip DLP™ Projectors

Dimensions

unit : mm (inch) NOTE: This illustration is not drawn to scale.



Terminals



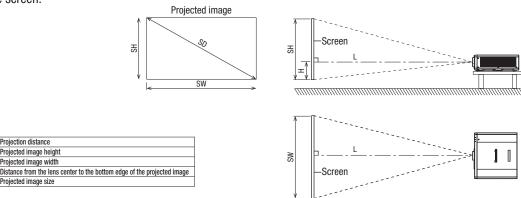
1	VIDEO IN	7	AUDIO IN 1
2	COMPUTER 1 IN	8	SERIAL IN
3	COMPUTER 2 IN/1 OUT	9	AUDIO IN 2/AUDIO IN 3
4	HDMI 1 IN/HDMI 2 IN	10	VARIABLE AUDIO OUT
5	DIGITAL LINK/LAN	11	DC OUT
6	LAN		

1-Chip DLP™ Projectors

Projected image and throw distance

Install the projector referring to the projected image size and projection distance. Image size and image position can be adjusted in accordance with the screen size and screen position.

· Following illustration is prepared on the assumption that the projected image size and position have been aligned to fit full in the screen.



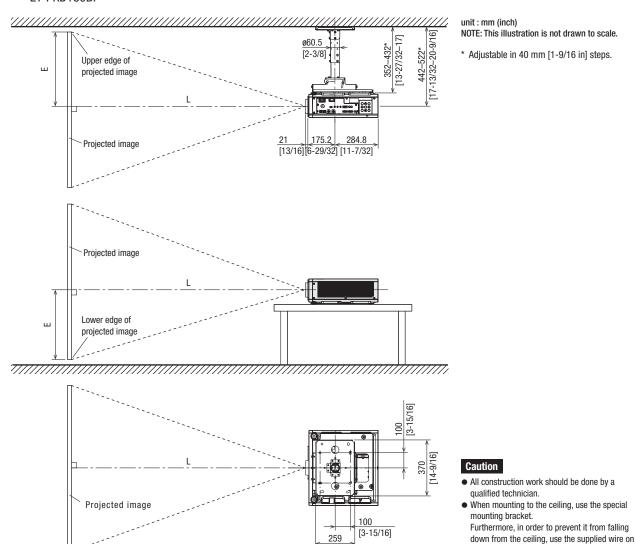
Standard setting-up position

Projection distance Projected image height

Projected image width

Projected image size

Illustrations show the projectorinstalled using optional ceiling mountbracket ET-PKD120H, optional bracket assembly ET-PKD130B.



[10-3/16]

the mounting bracket.

1-Chip DLP™ Projectors

Projection distance

A $\pm 5\%$ error in listed projection distances may occur.

When [SCREEN ADJUSTMENT] is used, distance is corrected to become smaller than the specified image size.

Unit: m

Projected image size	Aspect ratio 16:10		Aspect ra	tio 16:9	Aspect ratio 4:3			
Diagonal (SD)	Projection distance (L)	Height position (H)	Projection distance (L) Height position (I		Projection distance (L)	Height position (H)		
1.02/ 40	0.65	0.26 - 0.28	0.67	0.24 - 0.26	0.75	0.29 - 0.32		
1.27/ 50	0.83	0.32 - 0.35	0.85	0.30 - 0.33	0.94	0.36 - 0.40		
1.52/ 60	1.00	0.39 - 0.42	1.03	0.36 - 0.39	1.14	0.44 - 0.48		
1.78/ 70	1.18	0.45 - 0.49	1.21	0.42 - 0.46	1.34	0.51 - 0.56		
2.03/ 80	1.35	0.51 - 0.56	1.39	0.48 - 0.52	1.54	0.58 - 0.64		
2.29/ 90	1.53	0.58 - 0.63	1.57	0.54 - 0.59	1.74	0.66 - 0.72		
2.54/100	1.70	0.64 - 0.70	1.75	0.60 - 0.65	1.93	0.73 - 0.80		
3.05/120	2.05	0.77 - 0.84	2.11	0.71 - 0.78	2.33	0.87 - 0.95		
3.81/150	2.58	0.97 - 1.05	2.65	0.89 - 0.98	2.93	1.09 - 1.19		
5.08/200	3.45	1.29 - 1.41	3.55	1.19 - 1.30	3.92	1.46 - 1.59		
6.35/250	4.33	1.61 - 1.76	4.45	1.49 - 1.63	4.91	1.82 - 1.99		
7.62/300	5.20	1.93 - 2.11	5.35	1.79 - 1.95	5.90	2.19 - 2.39		

Unit: feet

Projected image size	Aspect ratio 16:10		Aspect ra	tio 16:9	Aspect ratio 4:3			
Diagonal (SD)	Projection distance (L)	Height position (H)	Projection distance (L) Height position		Projection distance (L)	Height position (H)		
1.02/ 40	2.13	0.85 - 0.92	2.20	0.79 - 0.85	2.46	0.95 - 1.05		
1.27/ 50	2.72	1.05 - 1.15	2.79	0.98 - 1.08	3.08	1.18 - 1.31		
1.52/ 60	3.28	1.28 - 1.38	3.38	1.18 - 1.28	3.74	1.44 - 1.57		
1.78/ 70	3.87	1.48 - 1.61	3.97	1.38 - 1.51	4.40	1.67 - 1.84		
2.03/ 80	4.43	1.67 - 1.84	4.56	1.57 - 1.71	5.05	1.90 - 2.10		
2.29/ 90	5.02	1.90 - 2.07	5.15	1.77 - 1.94	5.71	2.17 - 2.36		
2.54/100	5.58	2.10 - 2.30	5.74	1.97 - 2.13	6.33	2.39 - 2.62		
3.05/120	6.73	2.53 - 2.76	6.92	2.33 - 2.56	7.64	2.85 - 3.12		
3.81/150	8.46	3.18 - 3.44	8.69	2.92 - 3.22	9.61	3.58 - 3.90		
5.08/200	11.32	4.23 - 4.63	11.65	3.90 - 4.27	12.86	4.79 - 5.22		
6.35/250	14.21	5.28 - 5.77	14.60	4.89 - 5.35	16.11	5.97 - 6.53		
7.62/300	17.06	6.33 - 6.92	17.55	5.87 - 6.40	19.36	7.18 - 7.84		

Calculation of the projection distance

To use a projected image size not listed in this manual, check the projected image size SD (m) and use the respective formula to calculate the value.

The unit of all the formulae is m. (Values obtained by the following calculation formulae contain a slight error.) When calculating the value using image size designation (value in inches), multiply the value in inches by 0.0254 and substitute it into SD in the formula.

	Aspect ratio 16:10	Aspect ratio 16:9	Aspect ratio 4:3
Projected image size Height (SH)	= SD x 0.530	= SD x 0.490	= SD x 0.6
Projected image size Width (SW)	= SD x 0.848	= SD x 0.872	= SD x 0.8
Projection distance (L)	= 0.6892 x SD - 0.0474	= 0.7084 x SD - 0.0474	= 0.7802 x SD - 0.0474

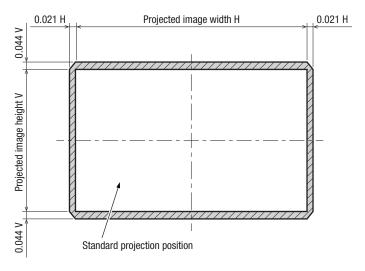
1-Chip DLP™ Projectors PT-FRZ55

Adjustment range by the lens position shift (optical shift)

Perform the lens position shift within the adjustment range.

Part of the peripheral image may not be visible or the focus may change when the lens position is shifted outside the adjustment range, but this is not a malfunction.

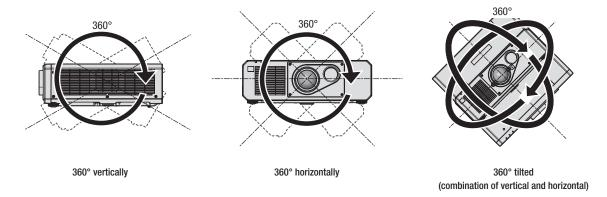
This projector is equipped with the optical axis shift function, and projection position can be adjusted within the range indicated in the following figure based on the position of the projected screen in the home position (standard projection position).



Installable angle

Install the projector at an angle within the range shown below.

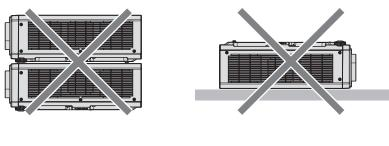
Projection in all 360° direction

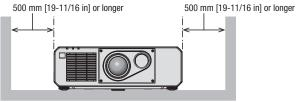


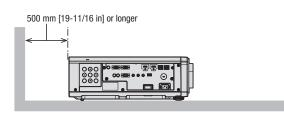
1-Chip DLP™ Projectors PT-FRZ55

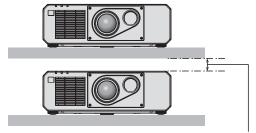
Cautions when setting up the projector

- Do not stack projectors on top of each other.
- Do not use the projector supporting it by the top.
- Do not block the intake and exhaust vents of the projector.
- Prevent hot and cool air from the air conditioning system to blow directly to the intake and exhaust vents of the projector.









100 mm [3-15/16 in] or longer

Do not install the projector in a confined space.
 When installing the projector in a confined space, provide air conditioning or ventilation separately. Exhaust heat may accumulate when the ventilation is not enough, triggering the protection circuit of the projector.

1-Chip DLP™ Projectors

List of compatible signals

The following table specifies the video signals compatible with the projector.

- Symbols that indicate formats are as follows.
- -V: VIDEO, Y/C -R: RGB (analog) -Y: YC_BC_R/YP_BP_R (analog) -H: HDMI -DL: DIGITAL LINK
- \bullet Input corresponding to each item in the plug and play column is as follows.
 - -COMPUTER: COMPUTER1/COMPUTER2 input -HDMI: HDMI1/HDMI2 input -DIGITAL LINK: DIGITAL LINK input

-COMPUTER: COMPUTER1/COMPUTER2		input -HDMI: HDMI1/HDMI2 input		-DIGITAL LINK: DIGITAL LINK input								
		Scanning freq.	Dot clock		Plug and play*1							
Signal name (SIGNAL FORMAT)	Resolution (Dots)	Horizontal	al Vertical	freq.	Format	COMPUTER	HDMI			DIGITAL LINK		(
(0.0.0.12.0.0.0.0.0)	(2010)	(kHz)	(Hz)	(MHz)		COWIFUTEN	4K/60P	4K/30P	2K	4K/60P	4K/30P	2K
NTSC/NTSC4.43/ PAL-M/PAL60	720 x 480i	15.7	59.9	-	٧	-	-	-	-	_	-	-
PAL/PAL-N/SECAM	720 x 576i	15.6	50.0	-	V	-	-	-	-	-	-	_
480/60i	720 x 480i	15.7	59.9	13.5	R/Y	-	_	-	_	-	-	_
576/50i	720 x 576i	15.6	50.0	13.5	R/Y	-		-		-	-	
480/60i	720(1440) x 480i*2	15.7	59.9	27.0	H/DL	-	-	-	_	-	-	-
576/50i	720(1440) x 576i*2	15.6	50.0	27.0	H/DL	-	-	-	_	-	-	_
480/60p	720 x 480	31.5	59.9	27.0	R/Y/H/DL	_	✓	1	1	1	1	✓
576/50p	720 x 576	31.3	50.0	27.0	R/Y/H/DL	-	1	1	1	1	1	✓
720/60p	1280 x 720	45.0	60.0	74.3	R/Y/H/DL	-	1	1	1	1	1	√
720/50p	1280 x 720	37.5	50.0	74.3	R/Y/H/DL	-	√	1	1	1	1	✓
1080/60i	1920 x 1080i	33.8	60.0	74.3	R/Y/H/DL	-	1	1	1	1	1	√
1080/50i	1920 x 1080i	28.1	50.0	74.3	R/Y/H/DL	-	1	1	1	1	1	✓
1080/24p	1920 x 1080	27.0	24.0	74.3	R/Y/H/DL	-	1	1	1	1	1	✓
1080/24sF	1920 x 1080i	27.0	48.0	74.3	R/Y/H/DL	-	_	-	_	-	-	-
1080/25p	1920 x 1080	28.1	25.0	74.3	R/Y/H/DL	-	_	-		_	-	-
1080/30p	1920 x 1080	33.8	30.0	74.3	R/Y/H/DL	-	-	-	-	-	-	_
1080/60p	1920 x 1080	67.5	60.0	148.5	R/Y/H/DL	-	_	-	_	-	-	_
1080/50p	1920 x 1080	56.3	50.0	148.5	R/Y/H/DL	-	-	-	-	-	-	
3840 x 2160/24p	3840 x 2160	54.0	24.0*5	297.0	H/DL	-	1	1	1	1	1	✓
3840 x 2160/25p	3840 x 2160	56.3	25.0	297.0	H/DL	-	1	1	1	1	1	✓
3840 x 2160/30p	3840 x 2160	67.5	30.0*5	297.0	H/DL	-	1	1	1	1	1	√
3840 x 2160/60p	3840 x 2160*6	135.0	60.0*5	297.0	H/DL	-	1	-	-	1	-	-
	3840 x 2160	135.0	60.0*5	594.0	Н	-	1	-		-	-	
3840 x 2160/50p	3840 x 2160*6	112.5	50.0	297.0	H/DL	-	1	-	-	1	-	
·	3840 x 2160	112.5	50.0	594.0	Н	-	1	-	-	-	-	-
4096 x 2160/24p	4096 x 2160	54.0	24.0*5	297.0	H/DL	-	1	/	1	/	1	√
4096 x 2160/25p	4096 x 2160	56.3	25.0	297.0	H/DL	-	1	/	1	/	1	√
4096 x 2160/30p	4096 x 2160	67.5	30.0*5	297.0	H/DL	-	✓	1	1	/	1	✓
4096 x 2160/60p	4096 x 2160*6	135.0	60.0*5	297.0	H/DL	-	✓	_		/	-	
	4096 x 2160	135.0	60.0*5	594.0	Н	-	/	-	-	-	-	
4096 x 2160/50p	4096 x 2160*6	112.5	50.0	297.0	H/DL	-	✓	-		1	-	
0.40 400/70	4096 x 2160	112.5	50.0	594.0	H	-	✓	-		-	-	
640 x 400/70	640 x 400	31.5	70.1	25.2	R/H/DL	-	-	-	-	-	-	_
640 x 400/85	640 x 400	37.9	85.1	31.5	R/H/DL	-	-	-		-	-	
640 x 480/60	640 x 480	31.5	59.9	25.2	R/H/DL	1	✓	1	√	1	1	√
640 x 480/67	640 x 480	35.0	66.7	30.2	R/H/DL	-	-	-	-	-	-	
640 x 480/73	640 x 480	37.9	72.8	31.5	R/H/DL	1	√	√	√	/	/	
640 x 480/75	640 x 480 640 x 480	37.5	75.0	31.5	R/H/DL	/	√	√	/	/	/	
640 x 480/85 800 x 600/56		43.3	85.0 56.3	36.0	R/H/DL	-		-		-		
800 x 600/56 800 x 600/60	800 x 600	35.2	56.3	36.0	R/H/DL R/H/DI	1	1	1	1	1	1	
	800 x 600	37.9	60.3	40.0	R/H/DL	1	1	1	1	1	1	<u> </u>
800 x 600/72	800 x 600 800 x 600	48.1 46.9	72.2	50.0	R/H/DL	/	√	1	√		√	
800 x 600/75 800 x 600/85	800 x 600	53.7	75.0 85.1	49.5 56.3	R/H/DL R/H/DL	_	_	_	_	_	-	√
832 x 624/75	832 x 624	49.7	74.6	57.3	R/H/DL		<u>-</u> ✓	_	- /	_	_	
1024 x 768/50	1024 x 768	39.6	50.0	57.3	R/H/DL	_	-	-	-	•	_	٧
1024 x 768/60	1024 x 768	48.4	60.0	65.0	R/H/DL			_		_	_	
1024 x 768/70	1024 x 768	56.5	70.1	75.0	R/H/DL	1	✓ ✓	1	1	1	✓ ✓	1
1024 x 768/75	1024 x 768	60.0	75.0	78.8	R/H/DL	1	✓	✓ ✓	✓ ✓	1	✓ ✓	
1024 x 768/82	1024 x 768	65.5	81.6	86.0	R/H/DL	_	_	_	_	_	_	_
1024 x 768/85	1024 x 768	68.7	85.0	94.5	R/H/DL	_	_	_	_	_	_	
1024 x 768/100	1024 x 768	81.4	100.0	113.3	R/H/DL	_			-	 		
1024 x 768/100	1024 x 768	98.7	120.0	139.1	R/H/DL			_		_	_	
1152 x 864/60	1152 x 864	53.7	60.0	81.6	R/H/DL	_	_	_	_	_	_	_
1152 x 864/70	1152 x 864	64.0	70.0	94.2	R/H/DL	_	_	_	_		_	
1152 x 864/75				108.0	R/H/DL				<u> </u>	 		
1104 x 004/10	1152 x 864	67.5	75.0	100.0	n/r1/UL							

1-Chip DLP™ Projectors

		Scannii	ng freq.	Dot clock		Plug and play*1						
Signal name (SIGNAL FORMAT)	Resolution (Dots)	Horizontal Vertical	Vertical	freq. (MHz)	Format			HDMI		[DIGITAL LINI	(
(SIGNAL I UNIVIAL)		(kHz)	(Hz)			COMPUTER	4K/60P	4K/30P	2K	4K/60P	4K/30P	2K
1152 x 864/85	1152 x 864	77.1	85.0	119.7	R/H/DL	-	_	-	-	-	-	
1152 x 870/75	1152 x 870	68.7	75.1	100.0	R/H/DL	1	1	1	1	1	1	1
1280 x 720/50	1280 x 720	37.1	49.8	60.5	R/H/DL	_	_	_	_	-	-	
1280 x 720/60	1280 x 720	44.8	59.9	74.5	R/H/DL	_	-	-	-	_	_	-
1280 x 720/100	1280 x 720	76.3	100.0	131.8	R/H/DL	-	-	_	-	-	-	-
1280 x 720/120	1280 x 720	92.6	120.0	161.6	R/H/DL	-	-	-	-	-	-	-
1280 x 768/50	1280 x 768	39.6	49.9	65.3	R/H/DL	-	-	_	-	-	-	_
1280 x 768/60	1280 x 768	47.8	59.9	79.5	R/H/DL	-	-	-	-	-	-	-
1200 X /00/00	1280 x 768*3	47.4	60.0	68.3	R/H/DL	_	-	-	-	_	-	
1280 x 768/75	1280 x 768	60.3	74.9	102.3	R/H/DL	_	-	_	-	-	_	_
1280 x 768/85	1280 x 768	68.6	84.8	117.5	R/H/DL	_	_	_	_	-	-	-
1280 x 800/50	1280 x 800	41.3	50.0	68.0	R/H/DL	-	_	-	-	-	-	-
1000 000/00	1280 x 800	49.7	59.8	83.5	R/H/DL	_	-	-	-	-	_	_
1280 x 800/60	1280 x 800*3	49.3	59.9	71.0	R/H/DL	_	_	-	-	_	_	_
1280 x 800/75	1280 x 800	62.8	74.9	106.5	R/H/DL	-	-	-	-	-	-	
1280 x 800/85	1280 x 800	71.6	84.9	122.5	R/H/DL	-	-	-	-	-	-	
1280 x 960/60	1280 x 960	60.0	60.0	108.0	R/H/DL	-	-	-	-	-	-	
1280 x 1024/50	1280 x 1024	52.4	50.0	88.0	R/H/DL	_	_	-	_	-	-	
1280 x 1024/60	1280 x 1024	64.0	60.0	108.0	R/H/DL	_	_	_	-	-	-	_
1280 x 1024/66	1280 x 1024	72.3	66.3	125.0	R/H/DL	_	_	-	_	-	-	
1280 x 1024/72	1280 x 1024	78.2	72.0	135.1	R/H/DL	_	_	_	_	_	_	
1280 x 1024/75	1280 x 1024	80.0	75.0	135.0	R/H/DL	1	1	1	1	1	/	1
1280 x 1024/85	1280 x 1024	91.1	85.0	157.5	R/H/DL	_	_	_	_	-	-	
1366 x 768/50	1366 x 768	39.6	49.9	69.0	R/H/DL	_	_	_	_	_	_	
1366 x 768/60	1366 x 768	47.7	59.8	85.5	R/H/DL	_	_	_	_	_	_	
1400 x 1050/50	1400 x 1050	54.1	50.0	99.9	R/H/DL	_	_	_	_	_	_	
	1400 x 1050	64.0	60.0	108.0	R/H/DL	_	_	_	_	-	_	_
1400 x 1050/60	1400 x 1050	65.3	60.0	121.8	R/H/DL	_	_	_	_	_	_	
	1400 x 1050	65.2	60.0	122.6	R/H/DL	/	/	/	1	1	/	1
1400 x 1050/72	1400 x 1050	78.8	72.0	149.3	R/H/DL	_	_	_	_	_	-	_
1400 x 1050/75	1400 x 1050	82.2	75.0	155.9	R/H/DL	_	_	_	_	_	-	_
1440 x 900/50	1440 x 900	46.3	49.9	86.8	R/H/DL	_	_	_	_	-	_	_
1440 x 900/60	1440 x 900	55.9	59.9	106.5	R/H/DL	_	_	_	_	_	-	_
1600 x 900/50	1600 x 900	46.4	49.9	96.5	R/H/DL	_	_	-	_	-	-	_
1600 x 900/60	1600 x 900	55.9	60.0	119.0	R/H/DL	1	/	1	1	1	/	1
1600 x 1200/50	1600 x 1200	61.8	49.9	131.5	R/H/DL	-	_	-	_	-	-	
1600 x 1200/60	1600 x 1200	75.0	60.0	162.0	R/H/DL	1	1	1	1	1	/	1
1680 x 1050/50	1680 x 1050	54.1	50.0	119.5	R/H/DL	-	_	-	-	-	-	
1680 x 1050/60	1680 x 1050	65.3	60.0	146.3	R/H/DL	_	_	_	_	-	-	
1920 x 1080/50	1920 x 1080	55.6	49.9	141.5	R/H/DL	_	-	_	_	-	-	
	1920 x 1080*3	66.6	59.9	138.5	R/H/DL	_	_	_	_	_	-	
1920 x 1080/60	1920 x 1080*4	67.2	60.0	173.0	R	_	_	_	_	-	-	_
1920 x 1200/50	1920 x 1200	61.8	49.9	158.3	R/H/DL	_	_	_	_	-	_	
	1920 x 1200*4	74.6	59.9	193.3	R	_	_	_	_	-	_	
1920 x 1200/60	1920 x 1200*3	74.0	60.0	154.0	R/H/DL	1	1	1	1	1	1	1
	1	1	L		L	1			L			

^{*1} Signal with \checkmark in the plug and play column is a signal described in the EDID (extended display identification data) of the projector. The signal that does not have \checkmark in the plug and play column can also be input if it is described in the format column. The resolution may not be selected in the computer even if the projector is compatible for the signal that does not have \checkmark in the plug and play column.

Note

- A signal with a different resolution is converted to the number of display dots. The number of display dots is as follows.
 -1920 x 1200
- The "i" at the end of the resolution indicates an interlaced signal.
- When interlaced signals are connected, flickering may occur on the projected image.
- Even if it is the signal listed in the list of compatible signals, it may not be displayed by the projector if the video signal is recorded in a special format.

^{*2} Pixel-Repetition signal (dot clock frequency 27.0 MHz) only

^{*3} VESA CVT-RB (Reduced Blanking)-compliant

^{*4} Samples the pixels in the image processing circuit and projects the image.

^{*5} The signal with 1/1.001x vertical scanning frequency is also supported.

^{*6} YPBPR 4:2:0 format only